

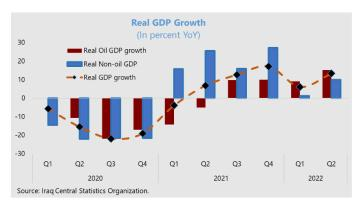
Iraq Economic Monitor

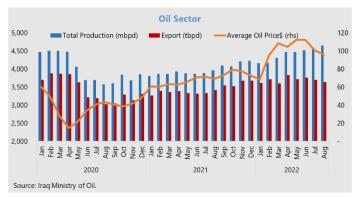
September 2022

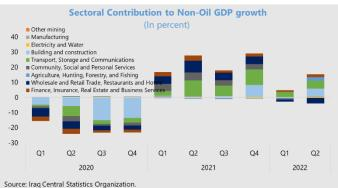
"The Monitor includes data taken from a variety of sources and all attributions have been included with their respective table or figure. The views expressed here should not be construed as representing the views of the IMF, its Executive Board, member governments, or any other entity mentioned herein. Information on the terms of use of IMF publications are at https://www.imf.org/external/terms.htm"

For questions on the Monitor please contact Ghadeer Noufal (gnoufal@imf.org) or Jiayi Ma (jma2@imf.org).

Iraq Economic Monitor: High Frequency Indicators













Sources: Global Food and Agriculture Organization (FAO); and Iraq Central Statistics Organization.

1/ Items classification and statistical differences between global and Iraq food price indices may impact comparability.

Sources: Food and Agriculture Organization (FAO); and Iraq Central Statistics Organization.

1/ Items classification and statistical differences between global and Iraq food price indices may impact comparability.

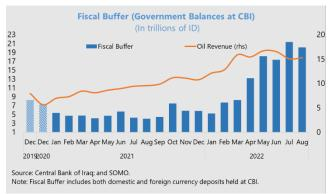


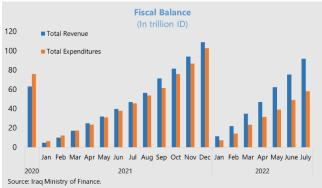


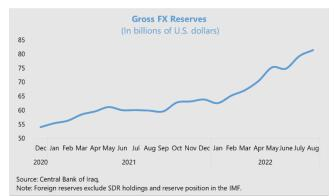
Source: Google LLC Google COVID-19 Community Mobility Reports .

Note: The data shows how visitors to (or time spent in) categorized places change compared to a baseline day. The baseline day is the median value from the 5-week period Jan 3 – Feb 6, 2020.

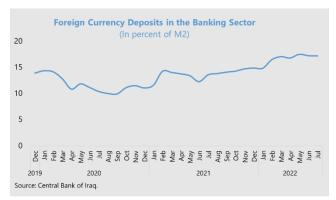
Iraq Economic Monitor: High Frequency Indicators

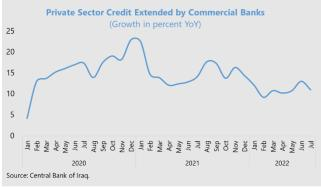


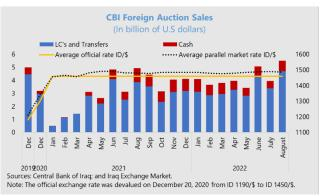


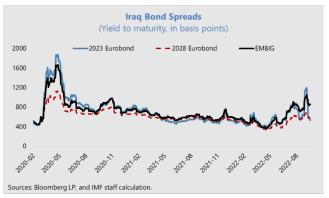




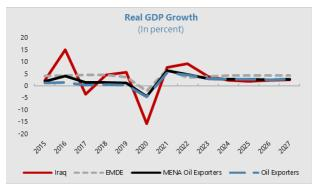


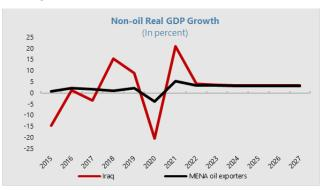


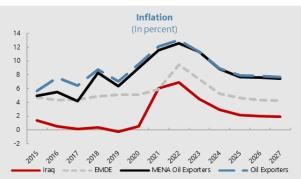


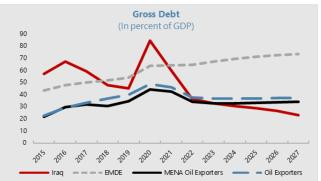


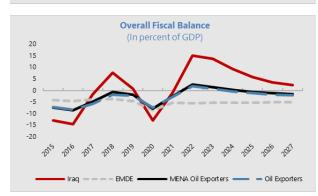
Iraq Economic Monitor: Outlook July 2022 WEO/REO

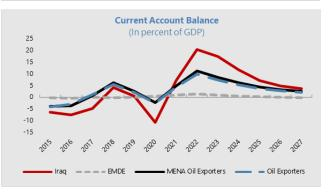




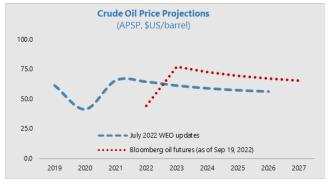












Sources: IMF World Economic Outlook (WEO) July 2022 Database; IMF Middle East and Central Asia Reginal Economic Outlook (MCD REO) July 2022 Database; Bloomberg L.P. and IMF staff calculations.

Note: EMDE = Emerging and Developing Economies.