

Dr. Christoph NEDOPIL WANG

Green Finance & Development Center, FISF Fudan University Shanghai, January 2022



This brief is produced by the Green Finance & Development Center (GFDC) of the Fanhai International School of Finance at Fudan University, Shanghai, P.R. China. The brief aims to provide a vehicle for publishing preliminary results on topics related to the Belt and Road Initiative (BRI) to encourage discussion and debate. The findings, interpretations, and conclusions expressed in this paper are entirely those of the author(s) and should not be attributed in any manner to FISF or Fudan University, to its affiliated organizations, or to members of its Board of Executive Directors. Citation and the use of material presented in this brief should take into account this provisional character.

For information regarding GFDC Briefs, please contact the Director Dr. Christoph NEDOPIL WANG.

Please quote as:

Nedopil, Christoph (January 2022): "China Belt and Road Initiative (BRI) Investment Report 2021", Green Finance & Development Center, FISF Fudan University, Shanghai.

Contact:

For inquiries, please contact the Green Finance & Development Center info@greenfdc.org

© 2022 Green Finance & Development Center, FISF Fudan University All rights reserved



China Belt and Road Initiative (BRI) Investment Report 2021

Key findings

- BRI finance and investments stabilized in 2021 at US\$ 59.5 billion (compared to US\$ 60.5 billion in 2020);
- No coal projects received financing or investments in 2021;
- Green energy finance and investments in the BRI slightly increased to a new high in 2021 at US\$6.3 billion (compared to US\$ 6.2 billion in 2020);
- Oil-related finance and investments in the BRI expanded from to US\$ 6.4 billion in 2021 (compared to US\$ 1.9 billion in all of 2020);
- Share of investments in China's BRI engagement in 2021 shrank to low point, share of construction contracts (often financed with Chinese loans) increased;
- Strong shift of BRI engagement towards African and Middle Eastern countries
- **Iraq** was the largest beneficiary from China's BRI in 2021, with about US\$ 10.5 billion in construction contracts;
- Chinese BRI financing accelerated particularly in the health and utilities sectors (yet at low total levels);
- In global comparison, BRI investment trends underperformed global trends of FDI into emerging markets, which increased by 30% (including FDI into China);
- For 2022, we expect Chinese BRI engagement to accelerate with a focus on transport in Asia, resources and other strategic assets (e.g., ports);
- For 2022, we continue to see better opportunities in **investing in smaller projects** that are faster to implement (e.g., solar, wind) and an opportunity to scale back large and often loss-making projects (e.g., coal);
- For the 2022, we expect an acceleration of green projects, also due to the "Guidelines for Greening Overseas Investment and Cooperation" issued in July 2020, and the "Guidelines for Ecological Environmental Protection of Foreign Investment Cooperation and Construction Projects" issued in January 2022, both issued by the Ministry of Commerce (MOFCOM) and the Ministry of Ecology and Environment (MEE). Both Guidelines call for application of stricter and if necessary international environmental standards;
- For 2022, we see more competition for development finance through USsupported **B3W and the EU's "Global Gateway"** strategies, which can provide opportunities for tripartite cooperation and financing.



Content

China's engagement in the Belt and Road initiative (BRI)	5
Regional and country analysis of Chinese BRI engagement	8
Sector trends of BRI engagement	10
Energy-related engagement in the BRI	11
Transport engagement in the Belt and Road Initiative	14
Major players in BRI investments	17
BRI investments in a global comparison	17
Outlook for 2021 foreign direct investments	19
Outlook for Belt and Road Initiative (BRI) Finance and Investments	19
Appendix: About the Belt and Road Initiative (BRI)	24
Countries of the Belt and Road Initiative	25
About the author	26
About the Green Finance & Development Center, FISF Fudan University	26

Figures

Figure 1: China's BRI construction engagement (top) and investments (bottom) 2013 - 2021 6
Figure 2: Share of construction and investment engagement in the BRI
Figure 3: Deal size of Chinese engagement in the BRI: left, for construction projects; right
investments7
Figure 4: Chinese overseas engagement 2018 – 2021 in BRI and non-BRI countries
Figure 5: Chinese engagement in different BRI regions9
Figure 6: Trends of Chinese BRI engagement across different countries 2020 –202110
Figure 7: BRI investments in different sectors11
Figure 8: Chinese BRI engagement in different sectors through construction and investment
(2013-2021)
Figure 9: Chinese total energy engagement in the Belt and Road Initiative (BRI) 2013-202112
Figure 10: Chinese energy engagement through investment and construction in the BRI
2013-2021 by subsector
Figure 11: Chinese energy engagement in the Belt and Road Initiative (BRI) by country in
202114
Figure 12: Chinese engagement in BRI transport infrastructure 2013-202116
Figure 13: FDI inflows, global and by group of economies 2021 versus 2021 (Source:
UNCTAD)
Figure 14: World Foreign Direct Investment Outlook 2021 and beyond (Source: UNCTAD) 19
Figure 15: 5-step framework for accelerating green BRI investments after COVID1921



China's engagement in the Belt and Road initiative (BRI)

Chinese engagement through financial investments and contractual cooperation for the year 2021 in the 144 countries of the Belt and Road Initiative¹ was about US\$59.5 billion. Of this engagement, about US\$13.9 billion was through investment, and US\$45.6 billion through contracts (partly financed by Chinese loans). China's overall engagement is a steady development compared to 2020, when Chinese engagement was about US\$60.5 billion. In that time, contract volume rose from about US\$37 billion, while investment shrank from US\$23.4 billion. Compared to 2019, the year before the COVID-19 pandemic, Chinese engagement declined by about US\$53 billion (about 48%). With COVID-19 ongoing, BRI investments were at their slowest pace since China's overseas investment strategy was coined "Belt and Road Initiative" in 2013 when China became the major investor in many of the BRI countries (see

¹ https://greenfdc.org/countries-of-the-belt-and-roadinitiative-bri/

Figure 1).



About the data:

On January 21, 2022, the Chinese Ministry of Commerce (MOFCOM) released its data for "China's investments and cooperation in countries along the Belt and Road" covering the period of January to May 2021.²

According to these data, Chinese enterprises invested about US\$20.3 billion in non-financial direct investments in countries "along the Belt and Road". Furthermore, there were 560 newly signed projects with a contract value of over US\$100 million. The MOFCOM data focus on 55 countries that are "along the Belt and Road" – meaning on a corridor from China to Europe including South Asia.³

For this report, the definition of BRI countries includes 142 countries that had signed a cooperation agreement with China to work under the framework of the Belt and Road Initiative by the end of 2021. To analyze investments in these countries, we base our data on the China Global Investment Tracker⁴ and our own data research at the Green Finance & Development Center affiliated with Fudan University, Shanghai.

As with most data, they tend to be imperfect.

Page 6

²http://www.mofcom.gov.cn/article/tongjiziliao/dgzz/20 2201/20220103239000.shtml#

³ https://mp.weixin.qq.com/s/jzOoljlBBr3N7LjUYd3bBw

⁴ Scissors Derek, "China Global Investment Tracker 2021," China Global Investment Tracker (Washington: American Enterprise Institute (AEI), January 2022), http://www.aei.org/china-global-investment-tracker/.



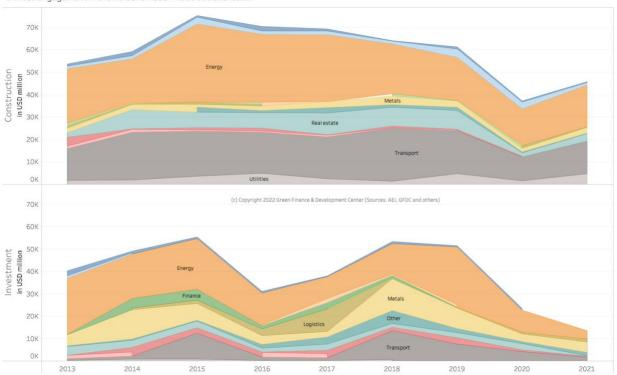
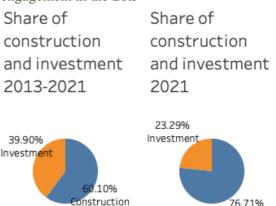


Figure 1: China's BRI construction engagement (top) and investments (bottom) 2013 - 2021 Chinese engagement in the Belt and Road Initiative 2013-2021

Share of investments in China's BRI engagement decreasing, share of construction increasing

The share of Chinese investment over construction in the BRI has been decreasing since 2019, when investment had reached about 45% of BRI engagement. In 2021, Chinese investment share was 23% of total BRI engagement. Many of the construction contracts are financed through loans provided by Chinese financial institutions and/or contractors with the project often receiving guarantees through the host country's government institutions (see Figure 2).

Figure 2: Share of construction and investment engagement in the BRI



(c) Copyright 2022 Green Finance & Development Center (Sources: AEI, GFDC and others)

Construction

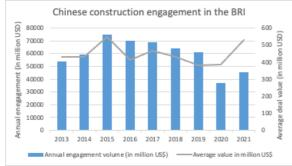
Deal size is getting smaller

The average deal size has increased slightly from about US\$444 million in 2020 to US\$476million in 2021. Compared to 2015, the deal size in 2021 is 21% smaller. Particularly for construction projects, the deal size in 2021 was larger than 2020, with about US\$530 million in 2021 compared to US\$386 million in 2020,



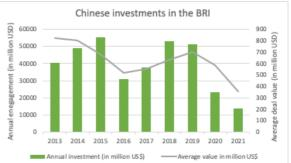
while the deal size for investment went down from about US\$585 to US\$355 million. One reason might be more risk aversion by Chinese investors due to the COVID-19 pandemic, while several deals (see later section) have increased average construction deal size (see Figure 3).

Figure 3: Deal size of Chinese engagement in the BRI: left, for construction projects; right investments (Source: Green Finance & Development Center, FISF Fudan University, based on AEI data)



BRI countries saw more total Chinese engagement in 2021, but slower growth compared to non-BRI countries

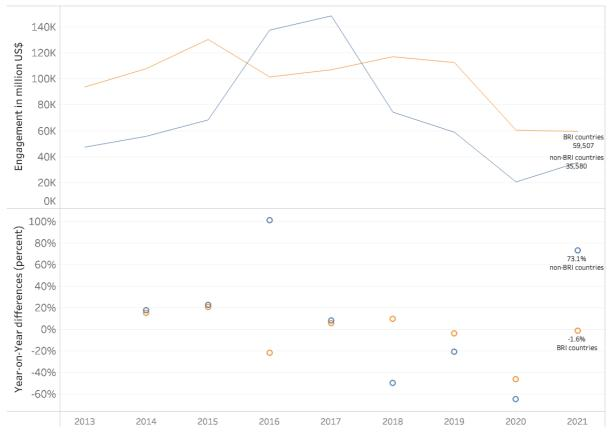
Chinese construction and investment activities in the BRI in 2021 were about US\$14 billion higher than in non-BRI



countries, particularly in construction engagement. Chinese investments in non-BRI countries outpaced those into BRI countries for the first time since 2019. However, year-on-year growth of Chinese engagement in non-BRI was higher in 2021 compared to BRI countries.



Figure 4: Chinese overseas engagement 2018 – 2021 in BRI and non-BRI countries (Source: Green Finance & Development Center, FISF Fudan University, based on AEI data)



Chinese overseas engagment 2013 - 2021 in BRI and non-BRI countries

Regional and country analysis of Chinese BRI engagement

Strong shift of engagement to African and Arab countries, as well as more construction in South America

Chinese BRI engagement was not evenly distributed among all regions. Asian countries continued to receive the largest share of Chinese BRI investments (about 35% in 2021). However, African and Middle Eastern countries picked up an increasingly large share of Chinese engagement, up from 8% in 2020 to about 38% of BRI engagement in 2021. Investments into European BRI countries declined by 84% compared to the first six months of 2020. Particularly Arab and Middle Eastern countries increased investment by about 360% and construction engagement by 116% compared to 2020. Even more increase was observed in South America, where construction engagement shot up by 643% (see Figure 5).



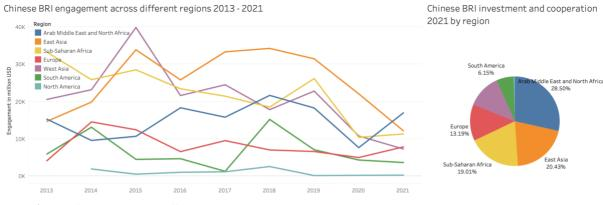


Figure 5: Chinese engagement in different BRI regions

Growth/decline of BRI engagement in different regions

		2015	2016	2017	2018	2019	2020	2021
Sub-Saharan Africa	Construction	15%	-10%	-2%	-33%	32%	-49%	-21%
	Investment	-2%	-43%	-41%	150%	63%	-81%	156%
Arab Middle East and North Africa	Construction	9%	59%	-23%	43%	-28%	-44%	116%
	Investment		742%	85%	11%	52%	-96%	361%
West Asia	Construction	84%	-46%	41%	-45%	20%	-56%	-3%
	Investment	51%	-46%	-49%	84%	42%	-48%	-70%
South America	Construction	-4%	-28%	-76%	84%	-67%	-33%	643%
	Investment	-94%	242%	-66%	2,187%	-52%	-39%	-61%
East Asia	Construction	17%	31%	-14%	24%	-13%	-15%	-33%
	Investment	114%	-49%	78%	-9%	-4%	-40%	-56%
Europe	Construction	-85%	560%	22%	12%	46%	-11%	106%
	Investment	-3%	-62%	55%	-39%	-38%	-44%	-56%
North America	Construction	17%	0%	119%	119%	-94%	44%	22%
	Investment	-100%		-100%				

(c) Copyright 2022 Green Finance & Development Center, FISF Fudan (Sources: based on AEI and others)

China's financing and investment spread across 46 BRI countries, with 26 countries receiving investments and 37 with construction engagement. The country with the highest construction volume was Iraq, with about US\$10.5 billion, followed by Serbia (about US\$6.8 billion) and Indonesia (about US\$2.4 billion). Tanzania, Egypt, the Russian Federation, and Singapore. Compared to 2020, construction engagement in Vietnam fell from US\$3.1 billion to US\$430 million. In terms of investments, Indonesia and Zimbabwe were the main host countries in 2021, followed by Vietnam and Chile. Particularly Laos, Sri Lanka and Singapore saw a drop in Chinese investment (see Figure 6).



Figure 6: Trends of Chinese BRI engagement across different countries 2020 –2021 Chinese total engagement in the Belt and Road Initiative (BRI) in 2021



Growth/decline of Chinese BRI investments 2020 - 2021

Growth/decline of Chinese BRI construction engagement 2020 - 2021



Sector trends of BRI engagement

Chinese contractors and investors were engaged across most sectors in 2021. The focus of BRI continued to be in infrastructure, particularly energy and transport. The share of construction and investments in these two sectors, however, decreased slightly from about 67% in 2020 to 65% in 2021. In 2021, particularly the health sector experienced a significant growth of engagement of 246% from about US\$130 million to US\$450 million, while sectors like entertainment, technology decreased (despite some tech investments in Singapore, e.g., into the logistics provider Ninja Van by Alibaba Group) (see Figure 7).



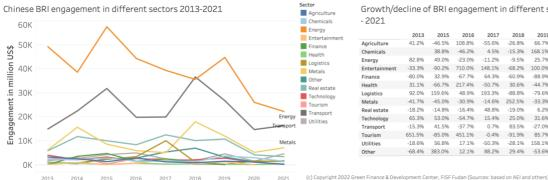
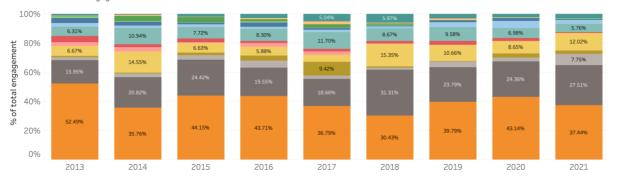


Figure 7: BRI investments in different sectors

Growth/decline of BRI engagement in different sectors 2013 - 2021

	2013	2015	2016	2017	2018	2019	2020	2021
Agriculture	41.2%	-46.5%	108.8%	-55.6%	-26.8%	66.7%	-20.0%	-80.6%
Chemicals		38.8%	-46.2%	4.5%	-15.3%	168.1%	-18.9%	-50.3%
Energy	82.8%	49.0%	-23.0%	-11.2%	-9.5%	25.7%	-41.8%	-14.6%
Entertainment	-33.3%	-90.2%	710.0%	148.1%	-68.2%	100.0%	-87.5%	-100.0%
Finance	-80.0%	32.9%	-67.7%	64.3%	-60.9%	-88.9%	-100.0%	
Health	31.1%	-66.7%	217.4%	-50.7%	30.6%	-44.7%	-50.0%	246.2%
Logistics	92.0%	159.6%	48.9%	193.3%	-88.8%	-79.6%	630.4%	-16.1%
Metals	-41.7%	-45.0%	-30.9%	-14.6%	252.5%	-33.3%	-56.4%	36.7%
Real estate	-18.2%	-14.8%	-16.4%	48.8%	-19.0%	6.2%	-60.9%	-18.7%
Technology	65.3%	53.0%	-54.7%	15.4%	25.0%	31.6%	-60.1%	-69.9%
Transport	-15.3%	41.5%	-37.7%	0.7%	83.5%	-27.0%	-45.0%	11.1%
Tourism	651.5%	-85.0%	451.1%	-0.4%	-91.9%	85.7%	-100.0%	
Utilities	-18.6%	56.8%	17.1%	-50.3%	-28.1%	158.1%	-65.8%	191.8%
Other	-68.4%	383.0%	12.1%	88.2%	29.4%	-53.6%	-60.5%	35.9%

Sector share of BRI engagement 2013-2021

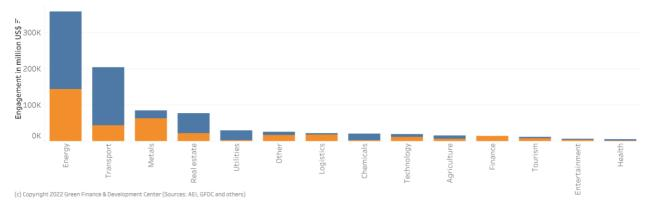


When distinguishing Chinese investment and construction engagement, an important distinction can be found: while energy investments constitute about 40% of either investment and construction engagement, Chinese engagement in transport-related projects (e.g., road

construction, airports, shipping), only 12% are through investments (e.g., ports), while metals would be the second largest investment sector for Chinese engagement in the countries of the BRI (see

Figure 8).

Figure 8: Chinese BRI engagement in different sectors through construction and investment (2013-2021)



Chinese BRI Engagement in construction and investment (2013-2021)

Energy-related engagement in the BRI

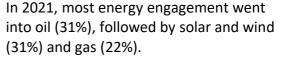
Chinese engagement related to the energy sector constitute the majority of China's BRI engagement. In 2021, total

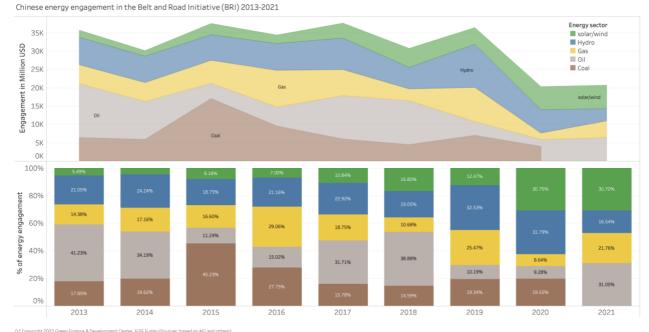
engagement in the energy sector reached about US\$22.3 billion. This compares to

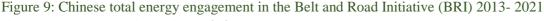
Page 12 © Copyright 2022 Green Finance & Development Center, FISF Fudan University



more than US\$26.1 billion engagement in 2020 and almost US\$44.8 billion in 2019.







Coal

China did not engage in investments or construction projects related to coal in 2021, as was the promise by China's President to not build new coal-fired power plants overseas.

This is also in line our with previous analyses based on GEM data that no Chinese-financed coal fired power plant had been announced in 2020⁵. However, 3 new coal-plants to be implemented by Chinese developers were announced in the first half of 2021: the 2x350 MW Ugljevik III coal-fired power plant in Bosnia⁶, a 3x380 MW coal-fired power plant in Indonesia by Shanghai Electric⁷,

⁷ https://www.seetao.com/details/70780.html

and a 110 MW coal-fired power plant in Vietnam.⁸ At this time, is unclear how or even whether these plants will be financed, for example with and relevant financial institutions actively backing away from overseas coal financing (e.g. ICBC backing away from a US\$ 3 billion, 2.8GW coal plant in Zimbabwe in June 2021.⁹). Similarly, in January 2022, the Chinese bank loan to the planned 700 MW Ugljevik III coal power plant in Bosnia was made unavailable.¹⁰

Oil and gas

Oil engagements were higher than in previous two years: in all of 2021, the 10 oil engagements totaled US\$6.4 billion,

⁵ https://greenfdc.org/coal-phase-out-in-the-belt-androad-initiative-bri-an-analysis-of-chinese-backed-coalpower-from-2014-2020/

⁶https://mp.weixin.gq.com/s/n5gYPMIWX096IVwbA3ZU Cg

⁸https://mp.weixin.qq.com/s/qaHHDIImc0tAmIq0jw oV g

⁹ https://www.bloomberg.com/news/articles/2021-06-30/biggest-china-bank-walks-away-from-3-billionzimbabwe-coal-plan

¹⁰ https://mailchi.mp/6e8f251587c4/ngos-hail-chinesebanks-exit-from-bosnias-controversial-ugljevik-iiicoalplant-project?e=c4938ac326



compared to US\$1.9 billion in 2020 and US\$3.7 billion in 2019. Main recipients were Iraq, Tanzania, Kuwait, Ecuador and Uganda.

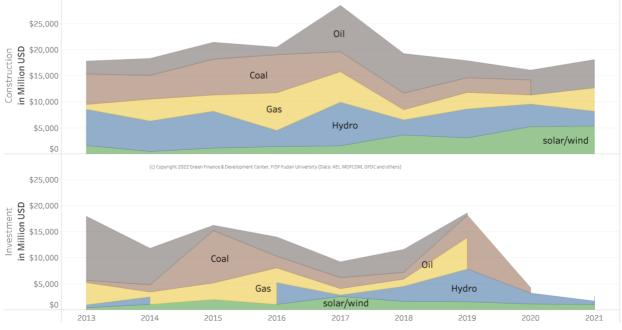
China's engagement in gas-related projects in the BRI amounted to about US\$4.5 billion in 2021, up from US\$1.8 billion in 2020. Most of these contracts were made in Iraq, Russian Federation, Uzbekistan and Thailand.

All of China's gas engagements were construction engagements, e.g., for extension of gas fields. Chinese companies invested about US\$1 billion in oil-related projects.

Green energy/hydropower

China's engagement in green energy and hydropower amounted to about US\$10 billion. This compares to US\$12.5 billion engagement in 2020 and US\$16.4 billion in 2019 (see Figure 9). Chinese green energy and hydropower investment decreased from US\$8.8 billion in 2019, to US\$3.1 billion in 2020 and US\$1.6 billion in 2021. Construction projects increased from US\$8.6 billion in 2019 to US\$9.5 billion in 2020 to decrease slightly to US\$8.1 billion in 2021.

Figure 10: Chinese energy engagement through investment and construction in the BRI 2013-2021 by subsector



Chinese energy engagement in the BRI 2013-2021 by sub-sector

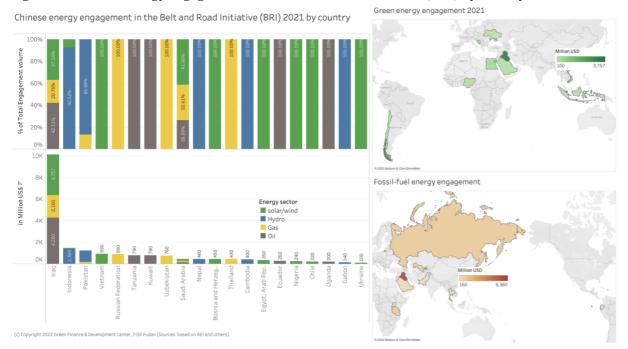
Energy engagement in different countries

Analyzing Chinese energy engagement in different BRI countries, we find that Iraq was the country, which received by far the most energy investments from in 2021. followed by Indonesia. With the strong engagement in Iraq in 2021, Iraq moved up to the third most important partner in the BRI for energy engagement between 2013 and 2021 (the most important partner is Pakistan, followed by the Russian Federation). Iraq and China cooperate on oil (e.g., construction of the Al Khairat heavy oil power plant with a



total value of about US\$5 billion¹¹), gas (e.g., development of the Mansuriya gas field by Sinopec together with Iraq's Midland Oil Company), as well as solar (e.g., a 2 GW power PV project, currently in permission stage developed and owned by power Construction Corporation of China valued at US\$3.7 billion¹²). However, with some of these projects, implementation remains to be seen, particularly where the price for the solar power project seems unusually high if no energy storage facility is included (a comparable 2.2GW solar plant completed in China's Qinghai with 202 MWh storage was priced at US\$2.2 billion¹³) (see Figure 11).





Transport engagement in the Belt and Road Initiative

Transport-related engagement is key to provide the means to trade between China and the BRI countries. Accordingly, China has invested in and constructed projects in road, rail, aviation, shipping, and logistics across the world (see Figure 12).

Aviation: Four aviation-related construction projects were announced in 2021 worth about US\$810 million, such as

¹¹ https://www.iraq-

¹² https://www.power-

the rehabilitation of the Nassiryiah International Airport in Iraq.¹⁴

Rail: Most rail projects with Chinese engagement in 2021 could be found in East Asia, including the continuation of the high-speed rail projects connecting China through Thailand and Malaysia to Singapore (Kunming-Singapore rail). The 422 km long railway connecting China and Laos had begun operating in December

businessnews.com/2021/06/09/china-to-rehabilitate-the-nassiriyah-international-airport/

Page 15

businessnews.com/2021/11/01/citic-construction-wins-3-7bn-iraq-power-deal/

technology.com/marketdata/power-china-solar-pv-parkiraq/

 ¹³ https://balkangreenenergynews.com/chinacompletes-worlds-second-largest-solar-power-plant/
 ¹⁴ https://www.iraq-



2021¹⁵. The project cost about US\$6 billion, 70% of which financed through loans provided by Chinese financial institutions. China is also building a US\$6 bn high-speed rail connecting 142 km between Jakarta and Bandung in Indonesia¹⁶. Furthermore, China has been engaged in building several railway projects on the African continent, such as a US\$1.32 billion project in Tanzania to connect the 341 between Lake Victoria port city of Mwanza ultimately to the port of Dar es Salaam in Tanzania.¹⁷ Also the Budapest-Belgrade railway connecting the 350km between capital cities of Hungary and Serbia worth US\$2.89 billion by highspeed train was begun in 2021.¹⁸ Total engagement in rail increased from about US\$7.5 billion in 2020 to about US\$10.6 billion in 2021 – all through construction contracts.

Road-transport: China engaged in road construction across many countries, such as in Thailand, Serbia and Kenya. The

value of China's engagement in 2021 financing and investments in road infrastructure decreased slightly compared to 2020 from around US\$4.5 billion to about US\$3.6 billion (which compares to about US\$14 billion in 2019 and US\$13 billion in 2018). All but one project were construction contracts, the exception being the upgrade of a 195km toll highway awarded to China Railway Construction Corporation (CRCC)¹⁹.

Ports: China continues to be an important investor in ports globally. In 2021, total engagement in overseas ports was about US\$3.1 billion, with investments in Jeddah Islamic Port Saudi Arabia, a port in Thailand (together with Gulf Energy), and the modernization of Kalemie Port in the Democratic Republic of Congo. A US\$3 billion agreement to commission Croatia's largest port (Rijeka Port) to a consortium of three Chinese contractors has been cancelled at the beginning of 2021.²⁰

¹⁵ https://asia.nikkei.com/Politics/Internationalrelations/China-Laos-railway-begins-with-limitedservice2

¹⁶

https://www.globalconstructionreview.com/news/jakart a-bandung-high-speed-railway-64-complete/

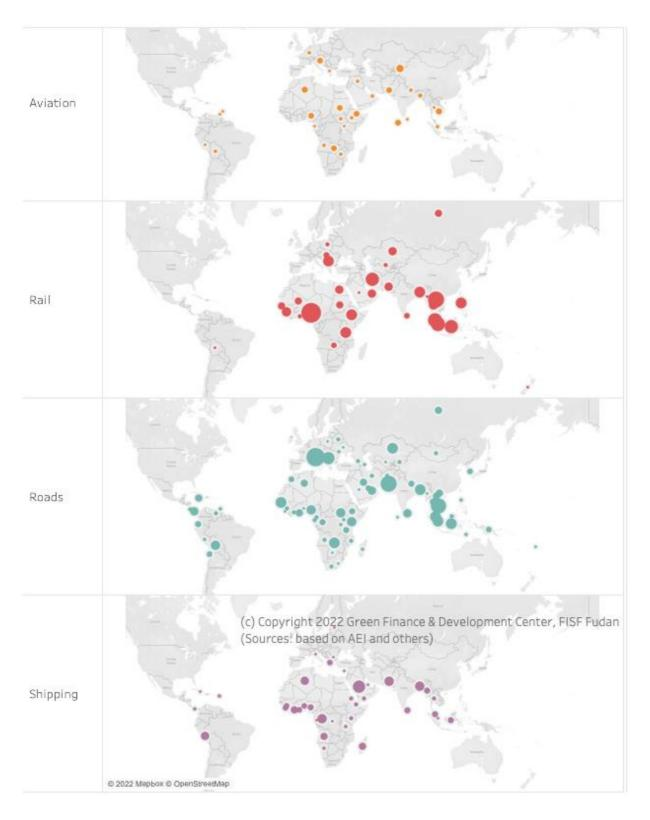
¹⁷ https://www.reuters.com/article/uk-tanzania-railwayidUSKBN29C20X

¹⁸ https://www.globalconstructionreview.com/chinesecompanies-start-work-on-1bn-high-speed-rail-line-inserbia/

 ¹⁹ https://www.globalconstructionreview.com/chileawards-major-highway-ppp-chinese-firm-first/
 ²⁰ https://www.total-croatia-news.com/business/49331rijeka-port-chinese-investment



Figure 12: Chinese engagement in BRI transport infrastructure 2013-2021 Chinese transport-related engagement in BRI countries 2013-21





Major players in BRI investments

Among the major players for BRI investments in 2021 were a mix of Chinese SOEs and private companies (such as Boyu Capital, Alibaba, Jinko Solar) (see Table 1). The Chinese companies most prominently featured in construction projects in the BRI in 2021 were PowerChina, China Communications Construction and Sinpoec. Of the leading companies involved in construction projects, all were state-owned enterprises (SOEs).

Table 1: Major Players in BRI investments in 2021 (parent companies)

Largest Chinese investors in the BRI in 2021 (parent companies)		Largest Chinese companies involved in construction projects in the BRI in 2021 (parent companies)		
	% of total		% of total	
Zijin Mining	17.2%	Power Construction Corp. (PowerChina)	23.8%	
Boyu Capital, Hillhouse Capital	16.0%	China Communications Construction	16.5%	
China National Off-shore Oil (CNOOC)	12.2%	China Petroleum and Chemical (Sinopec)	9.2%	
Tsingshan Holding	11.7%	China International Trust and Investment (CITIC)	9.0%	
China Three Gorges	11.2%	China Railway Construction	8.6%	
China Railway Construction	9.9%	China State Construction Engineering	7.3%	
Alibaba	9.4%	China Energy Engineering	6.1%	
China Communications Construction	6.2%	China Railway Engineering	4.3%	
Jinko Solar	6.2%	Sinosteel	2.6%	
		Shandong Gaosu, China Communications Construction	2.6%	
		China Energy Engineering, China Minmetals	2.2%	
		China National Petroleum Corp. (CNPC)	2.2%	
		China National Machinery Industry (Sinomach)	2.1%	
		China Minmetals	1.9%	
		China National Building Material	1.4%	

BRI investments in a global comparison

Globally, FDI in 2021 strongly rebound, up 77% to an estimated US\$1.65 trillion (up from US\$929 billion in 2020), as data released by UNDP on Jan 29, 2022 show.²¹

This rebound of FDI was particularly strong in developed economies, which experienced an estimated US\$777 billion of FDI (compared to US\$259 billion in 2020). This was driven by doubling inflows into the US, particularly through crossborder M&A. Compared, however, inflows in developing countries (including many BRI countries) were US\$870 billion in 2021, an increase of FDI by about 30%. Particularly countries in East and South-East Asia benefited (China saw a record US\$179 billion of inflows, a 20% increase), while Latin American countries saw FDI levels similar to pre-pandemic levels. Least developed countries saw an increase of about 19%. (see Figure 13). FDI increase was driven exclusively by infrastructure project investments, which were up 53% in number and 91% in value.

²¹ https://unctad.org/news/global-foreign-directinvestment-rebounded-strongly-2021-recovery-highlyuneven



Comparatively, green-field project announcements remained flat.

Global FDI growth outperforms Chinese BRI investments

Global FDI increases of 77% (and 30% in developing countries) compares to a 40.8% decrease in Chinese BRI investments in 2021. Similar to BRI engagement trends, Africa saw the strongest increase in global FDI inflows and cross-border M&A in 2021, while global FDI into Asia grew by only 18%.

Chinese outward FDI ranks among top 5 globally

According to OECD data²², China's total outward FDI and M&A in the first half of 2021 amounted to US\$55.7 billion. This compares to about US\$44.2 billion from the Netherlands, about US\$63.3 billion originating from Germany, US\$88.5 billion from Japan, and about US\$230.5 billion from the US (see Table 2). At this time, however, it is not clear where these investments went to.

Table 2: Largest sources of FDI in H1 2021 (Source: OECD)

Country	Outward FDI, M&A in US\$ billion
United States	230.5
Japan	88.5
Germany	63.3
China	55.7
Netherlands	44.2

Most global project finance is in renewable energy

Among the most important sectors for international project finance deals are renewable energy projects, which in 2021 saw an increase of 121% compared to 2020 with a value of US\$432 billion in 2021. Compared to that, however, oil and gas investments also grew by 115% to about US\$110 billion, while global overseas transportation infrastructure investment shrank by 11% to about US\$36 billion.

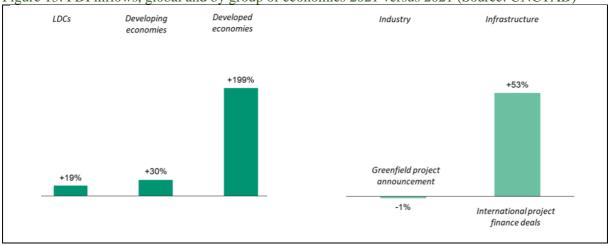


Figure 13: FDI inflows, global and by group of economies 2021 versus 2021 (Source: UNCTAD)

²² https://www.oecd.org/investment/investmentpolicy/FDI-in-Figures-October-2021.pdf



Outlook for 2021 foreign direct investments

According to UNCTAD, the outlook for FDI in 2022 is "positive", although the rebound rate of 2021 will be unlikely to be repeated due to a higher baseline in 2021 (see Figure 14). International project finance in infrastructure sectors is expected to continue to provide growth momentum. However, both in emerging and developed economies, the ongoing COVID-19 pandemic with its repeated waves provides much uncertainty. The issue of lacking investments in various emerging economies countries can have a knock-on effect by increasing the technological gap, while slow growing or decreasing GDP raises the debt burden in several host countries (you can find detailed information and interactive graphics on this topic on our Brief on Debt in the Belt and Road Initiative²³). At the same time, particularly more FDI can lead to higher tax returns and thus an improvement of the overall economic situation.

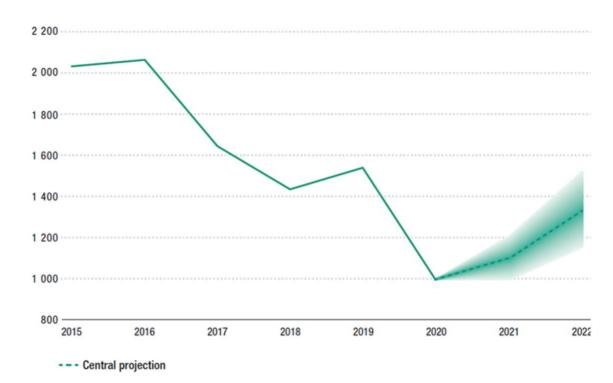


Figure 14: World Foreign Direct Investment Outlook 2021 and beyond (Source: UNCTAD)²⁴

Source: UNCTAD, World Investment Report 2021.

Outlook for Belt and Road Initiative (BRI) Finance and Investments

²⁴ https://unctad.org/news/global-foreign-directinvestment-set-partially-recover-2021-uncertaintyremains

Page 20

© Copyright 2022 Green Finance & Development Center, FISF Fudan University

²³ https://greenfdc.org/public-debt-in-the-belt-androad-initiative-bri-covid-19/



Chinese finance and investments into the Belt and Road Initiative countries in 2021 have stabilized.

For 2022, despite continued lockdowns particularly in China, with continued uncertainty of COVID-19, and continued issues of sovereign debt, we see important signs for further recovery. On the one hand, there is more need for investments to boost growth in the post-COVID19 world supported by global financial institutions, including developing finance institutions (such as the World Bank, Asian Development Bank, AIIB), from which Chinese contractors can benefit. On the other hand, we are already seeing several deals signed in 2022, such as the US\$2.8 billion first phase of 565km Philippine Bicol rail scheme awarded to China Railway Group and others.²⁵

Nevertheless, we do not expect Chinese BRI engagement to reach levels as in the late 2010s. This is also a recognition of the Chinese Ministry of Commerce (MOFCOM), which put a break on fast overseas expansion in its 14th Five-Year Plan (FYP)²⁶ for 2021 to 2025: it plans for China to invest US\$550 billion (that includes non-BRI countries), down 25% from US\$740 billion in the 2016-2020 period. Also, Chinese contracting volume is planned to decrease from US\$800 billion in the previous FYP to US\$700 billion in this FYP.

This does not necessarily mean that the deal number is decreasing. As we have been seeing in 2021 and have been arguing previously, many smaller projects can be financed even in more difficult economic circumstances and often provide both the means to boost sustainable economic development, provide employment and are better able to protect the environment. Nevertheless, we see that specific large strategic investments (such as in ports, resources). will continue to go ahead, while road and energy investments will focus on countries in where resources need to be transported as exports to China or imports from China.

To move the BRI investments forward, we expand our recommendations from the previous report:

26

h

Page 21 © Copyright 2022 Green Finance & Development Center, FISF Fudan University

²⁵ https://www.globalconstructionreview.com/chineseteam-awarded-2-8bn-first-phase-of-philippines-bicolrail-scheme/

http://images.mofcom.gov.cn/zhs/202107/2021070811 0842898.pdf?mc_cid=25492edd68&mc_eid=7d8719095



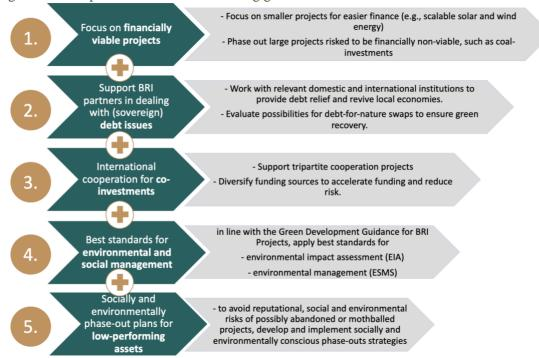


Figure 15: 5-step framework for accelerating green BRI investments after COVID19

© Copyright 2022, Green Finance & Development Center, FISF Fudan University

1. Focus on projects that are financially sustainable and cut losses in non-profitable projects

Investors in BRI projects within China and outside China should focus on smaller projects that are easier to finance and faster to implement. Particularly in infrastructure and energy investments, scalable solar and wind investments seem viable, as long as local conditions provide the relevant grids to handle renewable energy supply

With decreasing energy cost for renewable energy, we also see an opportunity to invest in early phase-out of existing older coal projects, which would be both economically and environmentally relevant.

2. Support partner-countries and partner businesses in dealing with (sovereign) debt-repayment of already invested BRI projects, e.g., through debt-for-nature swaps and nature performance bonds. Debt is a major concern for future growth in many BRI countries. As we found in our in-depth analysis of debt in BRI countries, China has a unique opportunity to support BRI countries in dealing with their debt both bilaterally and multilaterally. Dealing with the debt issue is crucial for providing BRI countries with the necessary fiscal space for future investments.

While debt-for-resource or debt-for-equity swaps might seem beneficial for China in the short-term to reduce the debt burden in the BRI countries, these swaps tend to undermine future domestic growth opportunities for BRI countries. Rather, Chinese relevant stakeholders together with international partners through multilateral frameworks should support green recovery by swapping part of the debt for nature and providing necessary frameworks to increase transparency and accountability of the use of funds.

Furthermore, sustainable debt instruments could be applied to raise



more funds, e.g., through nature performance bonds.²⁷

3. Increase international cooperation for BRI projects to allow existing and useful projects to go ahead also in difficult times.

Tripartite cooperation with international financial and implementation partners can support BRI projects through better access to financial resources, risk sharing and knowledge sharing. Particularly non-SOEs that often have a higher burden of accessing investments from Chinese large financial institutions could benefit through broader access to finance, as witnessed for example in the Zhanatas wind farm in Kazakhstan, co-financed by EBRD, AIIB, GCF and ICBC, while it was build and is operated by China International power Holding²⁸. Also, Chinese financial institutions could benefit to de-risk project finance by broaden their international cooperation. A new report "China Third-Party Market Cooperation for Infrastructure Finance Financing Mechanism Handbook was released in September 2021 to accelerate tri-partite project finance.²⁹

In addition, with European Union (EU) launching its "Global Gateway" and the US pushing its "Build Back Better World" (B3W) initiative, competition for the BRI is increasing. However, if cooperation for project finance and development in emerging markets is the goal, Chinese investors and developers can accelerate their cooperation with both public and private financial institutions from various economies, particularly if they manage to share standards.

4. Increase use of common environmental and social standards in project evaluation (e.g., environmental impact assessment EIA) and for environmental and social risk management (ESMS)

In July 2021, the Ministry of Commerce (MOFCOM), together with the Ministry of Ecology and Environment, issued the Guidelines for Greening Overseas Investment and Cooperation³⁰ and in January 2022, the Guidelines for Ecological Environmental Protection of Foreign Investment Cooperation and Construction Projects³¹. Within these Guideline, Chinese developers are encouraged to adhere to international or Chinese environmental standards, particularly in countries whose domestic environmental standards and governance does not meet international standards.

This is a formalization of a number of previous Guidances, including the "<u>Green</u> <u>Development Guidance for BRI Projects</u> <u>Baseline Study</u>" and the "Application Guide for Enterprises and Financial Institutions" backed by various relevant Chinese ministries published by the BRI Green Development Coalition (BRIGC) in December 2020 and October 2021 respectively. These guidances calls for Chinese overseas investors to apply

²⁷ https://www.f4b-

initiative.net/news/new-%E2%80%9Cnatureperformance-bond%E2%80%9D-to-tackle-twinsovereign-debt-and-biodiversity-crises ²⁸ https://www.ebrd.com/news/2020/ebrd-aiib-icbcand-gcf-provide-us-953-million-for-wind-farm-inkazakhstan.html

²⁹ https://greenfdc.org/china-third-party-marketcooperation-for-infrastructure-projects-financingmechanism-handbook/

http://images.mofcom.gov.cn/hzs/202107/2021071614 4040753.pdf

http://www.mee.gov.cn/xxgk2018/xxgk/xxgk05/202201 /t20220110_966571.html



independent environmental impact assessments (EIA) and strict environmental and social risk management (ESMS) to ensure projects and investments are minimizing environmental harm and maximizing environmental benefits. Also, the Green Investment Principles (GIP) integrate sustainability into corporate governance, requiring boards to understand environmental, social and governance risks, as well as disclosing environmental information.

By applying international standards, Chinese financial institutions can more easily raise capital on the global capital markets, accelerate co-financing with international partners and take responsibility to fulfill the goal of building a "Green Belt and Road".

5. Develop socially and environmentally conscious phase-out strategies for non-performing investments

Several investments in the Belt and Road Initiative have had to be stopped, mothballed or cancelled due to financial (e.g., difficulties in financing or servicing debt) and operational reasons (e.g. due to travel restrictions or problems in supply chains). According to our study, over 50% of announced coal fired power plants have been mothballed.

In order to avoid reputational, social and environmental risks arising from stopped, mothballed or cancelled projects, plans should be developed and implemented by financial institutions including insurance companies, developers, local governments and relevant Chinese authorities that compensate any losses to workers and companies up to a specific extent, and that ensure that nature around mothballed and particularly stopped projects can be remediated. This also helps avoid having skeleton constructions serve as a reminder of unfinished projects.



Appendix: About the Belt and Road Initiative (BRI)

The Belt and Road Initiative (BRI) China's main international cooperation and economic strategy. The BRI is also known as the "One Belt One Road" (OBOR), the "Silk Road Economic Belt and the 21stcentury Maritime Silk Road" or just the "New Silk Road". Its Chinese name is 一带

一路 (yi dai yi lu). It was announced by Chinese President Xi Jinping in Kazakhstan in October 2013.

The construction of the Belt and Road Initiative is anchored in the Chinese constitution.

Goals of the Belt and Road Initiative – and how to make it green

The BRI has officially "five goals":

- policy coordination,
- facilities connectivity,
- unimpeded trade,
- financial integration, and
- people-to-people bonds.

Over the past years, the emphasis on developing a "green" and "high-quality" Belt and Road Initiative have accelerated. The Ministry of Environmental Protection (now Ministry of Ecology and Environment) had published the Guidance on Promoting Green Belt and Road already in 2017. The document stresses the relevance of the "ecological civilization", "green development concepts", "principles of resource efficiency and environmental friendliness" within the five goals of the Belt and Road Initiative.

During the 2019 Belt and Road Forum, green and sustainable development of the Belt and Road Initiative took center stage, together with debt sustainability. Accordingly, the Ministry of Ecology and Environment initiated the BRI International Green Development Coalition (BRIGC). With its 10 working groups, the BRIGC aims to support green development, in e.g.,

- green finance
- green transport
- green innovation
- green urbanization
- green standards

In 2020, the MEE and several relevant ministries backed the Green Development Guidance for BRI Projects Baseline Study published by the Belt and Road Initiative International Green Development Coalition (BRIGC). The Guidance lays out 9 recommendations for greening the BRI and an initial project taxonomy ("traffic light system" that distinguishes projects with high environmental risk (red projects) and projects with environmental benefits ("green projects"). In 2021, an implementation Guide for financial institutions and project developers was published. Also, in 2021, the Green Development Guidelines for Overseas Investment and Cooperation were published by MOFCOM and MEE, while the same ministries published the Guidelines for Ecological Environmental Protection of Foreign Investment Cooperation and Construction Projects in January 2022 to stress relevant environmental risk management practices.

Find an overview of relevant policy documents for the Belt and Road Initiative <u>here</u>.



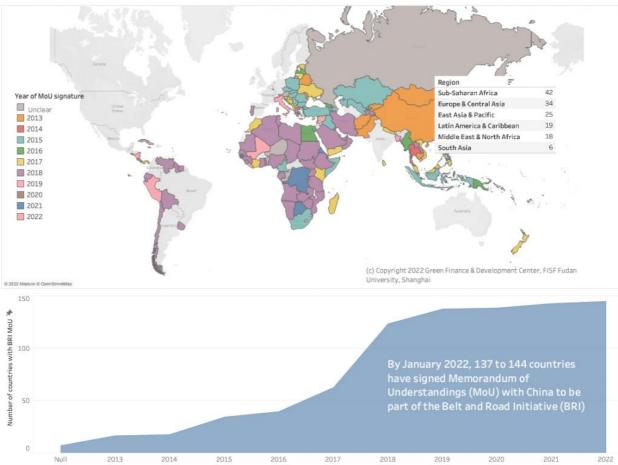
Countries of the Belt and Road Initiative

According to official information, in January 2022, 144 had signed cooperation agreements for the BRI. For countries and organizations to "join" the BRI, China and the respective country or organization sign a Memorandum of Understanding (MoU).

For 7 countries listed in official Chinese media (yidaiyilu.gov.cn), we could not

confirm a signature of an MoU for bilateral cooperation under the Belt and Road Initiative framework.

The following BRI map shows the list of countries that have signed MoUs or are said to be members of the BRI. You can find a more detailed list of countries of the Belt and Road Initiative (BRI) <u>here</u>.



Countries of the Belt and Road Initiative

Page 26 © Copyright 2022 Green Finance & Development Center, FISF Fudan University



About the author

Dr. Christoph NEDOPIL WANG is the Director of the Green Finance & Development Center at FISF Fudan University, a Senior Research Fellow at the Central University of Finance and Economics (CUFE) in Beijing, China, and a visiting faculty at Singapore Management University.

Christoph has contributed to economic research and policy development for green finance with a focus on climate and biodiversity amongst others for the China Council for International Cooperation on Environment and Development (CCICED), the Ministry of Ecology and Environment (MEE), the BRI Green Development Coalition (BRIGC), various private and multilateral finance institutions (e.g. ADB, IFC), as well as multilateral institutions (e.g. UNDP, UNESCAP) and international governments.

Christoph has co-authored several books and reports, including the Green Development Guidance for BRI projects and the Implementation Guide (backed by MEE and other relevant parties), UNDP's SDG Finance Taxonomy, IFC's "Navigating through Crises" and IFC's "Corporate Governance – Handbook for Board Directors", as well as multiple academic papers on capital flows, sustainability and international development.

About the Green Finance & Development Center, FISF Fudan University

The Green Finance & Development Center (GFDC) is a leading research center that provides advisory, research and capacity building for financial institutions and regulators for green and sustainable finance in China and internationally.

The GFDC works at the intersection of finance, policy and industry to accelerate the development and use of green and sustainable finance instruments to address the climate and biodiversity crisis, as well as contribute to better social development opportunities.

The topics of our work at the Green Finance & Development Center respond to the needs and developments of the financial markets and related policies in China and internationally, while we also aim to provide evidence-based advisory and research for future policies and strategies to accelerate the greening of finance in policy and practice.

To drive green finance development, GFDC works in four inter-related labs:

- 1. Green BRI Lab
- 2. ESG Lab
- 3. Green Innovation Lab
- 4. Biodiversity Finance Lab

The Green Finance & Development Center was founded in 2021 and continues much work from the IIGF Green BRI Center. It is associated with the Fanhai International School of Finance (FISF) at Fudan University in Shanghai, P.R. China.



Contact us for more detailed analysis on Green Finance, the Belt and Road Initiative and sustainable development

Green Finance & Development Center
Fanhai International School of Finance (FISF)
Fudan University
220 Handan Road, Yangpu District, Shanghai, P.R. China, 200433

复旦大学泛海国际学院绿色金融与发展中心 200433 上海市杨浦区邯郸路 220 号

info@greenfdc.org II www.greenfdc.org